







February 24, 2007 through May 28, 2007





Office of the Oklahoma State Auditor and Inspector Jeff A. McMahan, CFE

OKLAHOMA HORSE RACING COMMISSION
STATISTICAL REPORT OF OPERATIONS
WILL ROGERS DOWNS – MIXED BREED RACE MEETING
FEBRUARY 24, 2007 THROUGH
MAY 28, 2007

Jeff A. McMahan State Auditor and Inspector

July 11, 2007

TO THE MEMBERS OF THE OKLAHOMA HORSE RACING COMMISSION

Transmitted herewith is the Statistical Report of Operations for Will Rogers Downs – Mixed Breed Race Meeting, February 24, 2007 through May 28, 2007, which is the result of our monitoring and data accumulation.

We wish to take this opportunity to express our appreciation for the assistance and cooperation extended to our office during this time.

The Office of the State Auditor and Inspector is committed to serve the public interest by providing independent oversight by issuing reports that serve as a management tool to the state. Our goal is to ensure a government, which is accountable to the people of the State of Oklahoma.

Sincerely,

JEFF A. McMAHAN, CFE State Auditor and Inspector

OKLAHOMA HORSE RACING COMMISSION STATISTICAL REPORT OF OPERATIONS WILL ROGERS DOWNS— MIXED BREED RACE MEETING FEBRUARY 24, 2007 THROUGH MAY 28, 2007

TABLE OF CONTENTS

	PAGE
INTRODUCTORY COMMENTS	ii
STATE AUDITOR AND INSPECTOR LETTER	1
DISTRIBUTION SUMMARY OF NET WAGERED	2
DISTRIBUTION SUMMARY OF NET WAGERED - LIVE DAYS	3
DISTRIBUTION SUMMARY OF NET WAGERED - SIMULCAST DAYS	4
DISTRIBUTION SUMMARY OF NET WAGERED - GUEST FACILITIES	5
NET WAGERED BY POOL	6
NET WAGERED BY BREED	7
NUMBER OF RACES BY BREED	8
OTHER STATISTICAL INFORMATION	9
PRIOR YEAR COMPARISON OF DISTRIBUTION SUMMARY OF NET WAGERED	10
PRIOR YEAR COMPARISON OF NET WAGERED BY POOL	11
PRIOR YEAR COMPARISON OF NET WAGERED BY BREED	12
PRIOR YEAR COMPARISON OF NUMBER OF RACES BY BREED	13
PRIOR YEAR COMPARISON OF OTHER STATISTICAL INFORMATION	14
ENDNOTES	15
Appendix	16

INTRODUCTORY COMMENTS

Statistical data and information contained herein are for presentation purposes only. Summations may differ due to rounding.

Statistical data compiled for this report is presented as a summary of wagers (handle), distribution of fees, commissions, and purses for each race meeting by association or fair. This compilation of statistical data does not purport to replace any association or independent auditor's end-of-meet conclusions.

Data contained in this report was compiled from the United Tote Company located at Will Rogers Downs.

Reference notes behind titles (See Note) indicate clarifying data in the Endnotes of this report.

A glossary of report terms, titles, and headings can be found in the Appendix.



Jeff A. McMahan State Auditor and Inspector

TO THE MEMBERS OF THE OKLAHOMA HORSE RACING COMMISSION

We compiled the information presented in this report from the statistical data obtained from the United Tote Company located at Will Rogers Downs for the Mixed Breed Race Meeting for February 24, 2007 through May 28, 2007.

We were not engaged to perform an audit in accordance with generally accepted auditing standards, the objective of which would be the expression of an opinion on specified elements or accounts. Accordingly, we do not express such an opinion. This report relates only to the procedures specified above and does not extend to any financial statements of the racetracks taken as a whole.

In planning and performing these procedures, we considered the internal control structure of the pari-mutuel departments; however, our procedures were substantially less in scope than the procedures we would have applied if we had been engaged to express an opinion on the internal controls. Accordingly, we do not express an opinion on their internal control structure.

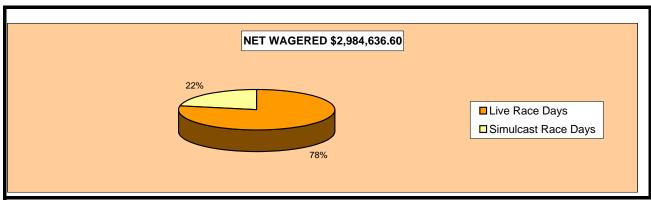
Sincerely,

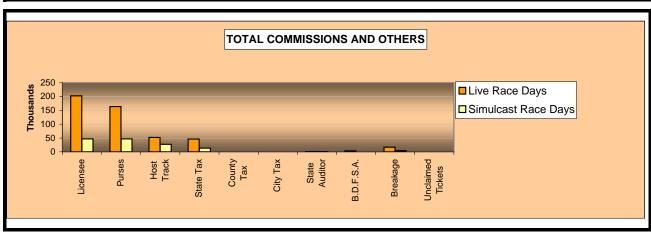
State Auditor and Inspector

July 10, 2007

OKLAHOMA HORSE RACING COMMISSION STATISTICAL REPORT OF OPERATIONS WILL ROGERS DOWNS - MIXED BREED RACE MEETING DISTRIBUTION SUMMARY OF NET WAGERED FEBRUARY 24, 2007 THROUGH MAY 28, 2007

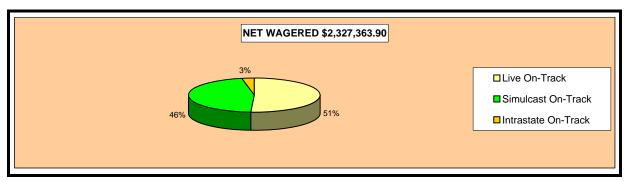
	Live Days	Simulcast Days	Total	Guest Facilities (See Note 1)	Grand Total
NET WAGERED	\$2,327,363.90	\$657,272.70	\$2,984,636.60	\$3,915,678.15	\$6,900,314.75
COMMISSIONS:					
Licensee	202,449.50	46,769.91	249,219.41	64,744.25	313,963.66
Purses	163,860.03	46,704.30	210,564.33	47,541.07	258,105.40
Host Track	52,039.03	27,174.02	79,213.05	0.00	79,213.05
State Tax	46,547.29	13,158.42	59,705.71	9,669.95	69,375.66
County Tax (See Note 4)	0.00	0.00	0.00	0.00	0.00
City Tax (See Note 4)	0.00	0.00	0.00	0.00	0.00
State Auditor	1,073.85	610.08	1,683.93	0.00	1,683.93
Breeding Development Fund					
Special Account (B.D.F.S.A.)	3,223.52	118.26	3,341.78	2,059.24	5,401.02
OTHERS:					
Breakage	16,842.82	3,878.68	20,721.50	0.00	20,721.50
Unclaimed Tickets (See Note 3)	0.00	0.00	0.00	0.00	0.00
TOTAL COMMISSIONS					
AND OTHERS:	\$486,036.04	\$138,413.67	\$624,449.71	\$124,014.51	\$748,464.22
NET PAID TO THE PUBLIC	\$1,841,327.86	\$518,859.03	\$2,360,186.89		






OKLAHOMA HORSE RACING COMMISSION STATISTICAL REPORT OF OPERATIONS WILL ROGERS DOWNS - MIXED BREED RACE MEETING DISTRIBUTION SUMMARY OF NET WAGERED-LIVE DAYS FEBRUARY 24, 2007 THROUGH MAY 28, 2007

			Live Day	'S			
	Live		Simul	cast	Intras	tate	Grand
	On-Track	OTW	On-Track	OTW	On-Track	OTW	Total
NET WAGERED	\$1,185,163.00	\$0.00	\$1,073,845.30	\$0.00	\$68,355.60	\$0.00	\$2,327,363.90
COMMISSIONS:							
Licensee	126,363.48	0.00	70,279.22	0.00	5,806.80	0.00	202,449.50
Purses	88,091.86	0.00	71,489.83	0.00	4,278.34	0.00	163,860.03
Host Track	0.00	0.00	49,338.19	0.00	2,700.84	0.00	52,039.03
State Tax	23,703.27	0.00	21,476.91	0.00	1,367.11	0.00	46,547.29
County Tax	0.00	0.00	0.00	0.00	0.00	0.00	0.00
City Tax	0.00	0.00	0.00	0.00	0.00	0.00	0.00
State Auditor	0.00	0.00	1,073.85	0.00	0.00	0.00	1,073.85
Breeding Development Fund							
Special Account (B.D.F.S.A.)	3,044.96	0.00	0.00	0.00	178.56	0.00	3,223.52
OTHERS:							
Breakage	9,646.04	0.00	6,755.89	0.00	440.89	0.00	16,842.82
Unclaimed Tickets	0.00	0.00	0.00	0.00	0.00	0.00	0.00
TOTAL COMMISSIONS							
AND OTHERS:	\$250,849.61	\$0.00	\$220,413.89	\$0.00	\$14,772.54	\$0.00	\$486,036.04
NET PAID TO THE PUBLIC	\$934,313.39	\$0.00	\$853,431.41	\$0.00	\$53,583.06	\$0.00	\$1,841,327.86

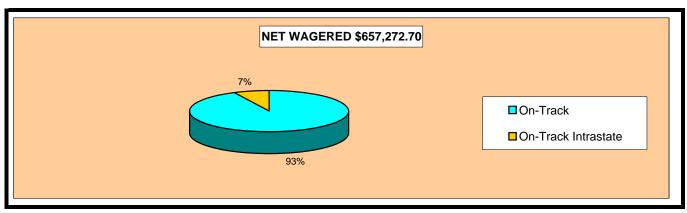


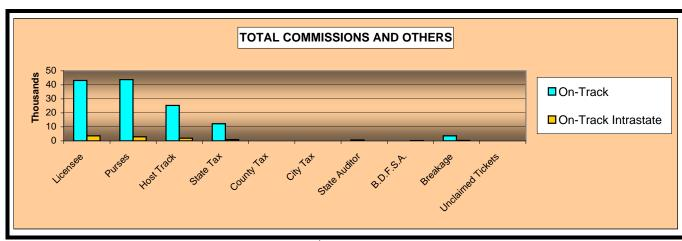


OKLAHOMA HORSE RACING COMMISSION STATISTICAL REPORT OF OPERATIONS

WILL ROGERS DOWNS - MIXED BREED RACE MEETING DISTRIBUTION SUMMARY OF NET WAGERED-SIMULCAST DAYS FEBRUARY 24, 2007 THROUGH MAY 28, 2007

		Simulcas	t Days		
	Simulcas		Intrasta	ate	Grand
	On-Track	OTW	On-Track	OTW	Total
NET WAGERED	\$610,082.90	\$0.00	\$47,189.80	\$0.00	\$657,272.70
COMMISSIONS:					
Licensee	43,153.78	0.00	3,616.13	0.00	46,769.91
Purses	43,765.09	0.00	2,939.21	0.00	46,704.30
Host Track	25,314.59	0.00	1,859.43	0.00	27,174.02
State Tax	12,226.48	0.00	931.94	0.00	13,158.42
County Tax	0.00	0.00	0.00	0.00	0.00
City Tax	0.00	0.00	0.00	0.00	0.00
State Auditor	610.08	0.00	0.00	0.00	610.08
Breeding Development Fund					
Special Account (B.D.F.S.A.)	0.00	0.00	118.26	0.00	118.26
OTHERS:					
Breakage	3,576.97	0.00	301.71	0.00	3,878.68
Unclaimed Tickets	0.00	0.00	0.00	0.00	0.00
TOTAL COMMISSIONS					
AND OTHERS:	\$128,646.99	\$0.00	\$9,766.68	\$0.00	\$138,413.67
NET PAID TO THE PUBLIC	\$481,435.91	\$0.00	\$37,423.12	\$0.00	\$518,859.03

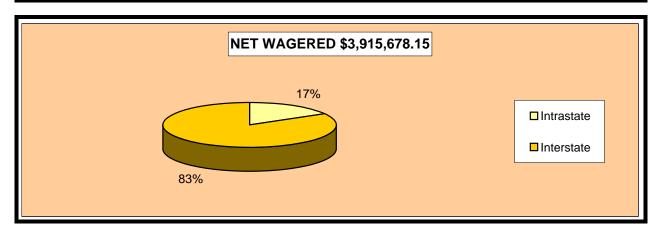


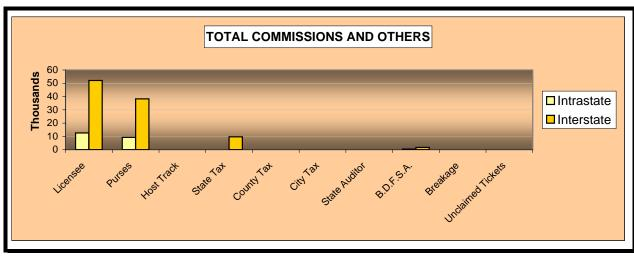


OKLAHOMA HORSE RACING COMMISSION STATISTICAL REPORT OF OPERATIONS

WILL ROGERS DOWNS - MIXED BREED RACE MEETING DISTRIBUTION SUMMARY OF NET WAGERED-GUEST FACILITIES FEBRUARY 24, 2007 THROUGH MAY 28, 2007

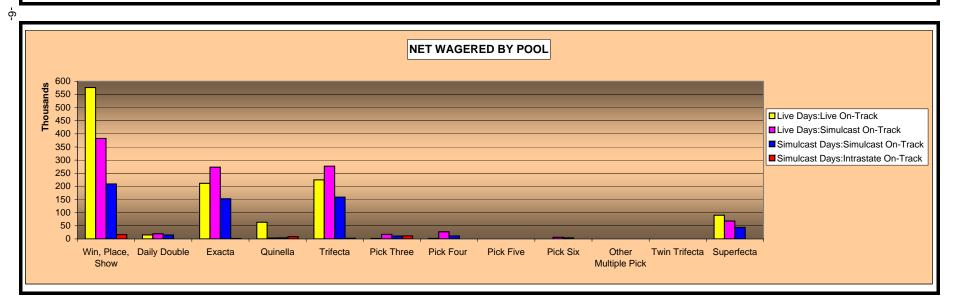
	Guest Fa (See N		Grand
	Intrastate	Interstate	Total
NET WAGERED	\$652,748.70	\$3,262,929.45	\$3,915,678.15
COMMISSIONS:			
Licensee	12,618.55	52,125.70	64,744.25
Purses	9,280.86	38,260.21	47,541.07
Host Track	0.00	0.00	0.00
State Tax	0.00	9,669.95	9,669.95
County Tax	0.00	0.00	0.00
City Tax	0.00	0.00	0.00
State Auditor	0.00	0.00	0.00
Breeding Development Fund			
Special Account (B.D.F.S.A.)	392.54	1,666.70	2,059.24
OTHERS:			
Breakage	0.00	0.00	0.00
Unclaimed Tickets	0.00	0.00	0.00
TOTAL COMMISSIONS			
AND OTHERS:	\$22,291.95	\$101,722.56	\$124,014.51





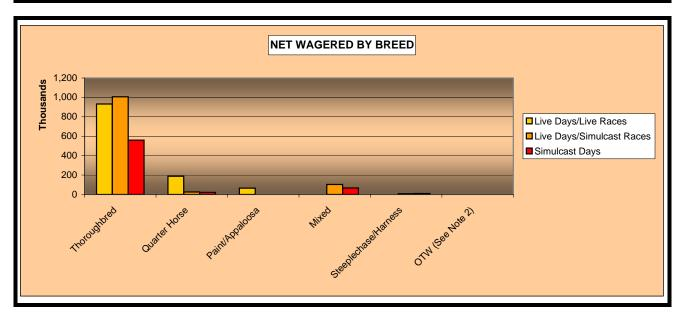
OKLAHOMA HORSE RACING COMMISSION STATISTICAL REPORT OF OPERATIONS WILL ROGERS DOWNS - MIXED BREED RACE MEETING NET WAGERED BY POOL FEBRUARY 24, 2007 THROUGH MAY 28, 2007

			Live I	Days				Simulca	st Days				
	Live R	aces	Simulcast	Races	Intras	tate	Simulcas	t Races	Intras	tate	Tota	ıl	Grand
	On-Track	OTW	On-Track	OTW	On-Track	OTW	On-Track	OTW	On-Track	OTW	On-Track	OTW	Total
Win, Place, Show	\$576,171	\$0	\$382,387	\$0	\$23,880	\$0	\$209,285	\$0	\$16,517	\$0	\$1,208,240	\$0	\$1,208,240
Daily Double	15,093	0	19,379	0	742	0	14,915	0	764	0	50,893	0	50,893
Exacta	211,800	0	273,051	0	13,574	0	152,894	0	8,432	0	659,751	0	659,751
Quinella	63,382	0	3,253	0	3,361	0	3,840	0	2,343	0	76,179	0	76,179
Trifecta	224,899	0	276,724	0	16,996	0	159,010	0	11,192	0	688,820	0	688,820
Pick Three	1,891	0	17,473	0	261	0	11,028	0	61	0	30,714	0	30,714
Pick Four	1,796	0	27,230	0	0	0	11,193	0	0	0	40,219	0	40,219
Pick Five	0	0	0	0	0	0	0	0	0	0	0	0	0
Pick Six	0	0	6,095	0	5	0	4,074	0	12	0	10,186	0	10,186
Other Multiple Pick	0	0	0	0	0	0	0	0	0	0	0	0	0
Twin Trifecta	0	0	65	0	8	0	75	0	0	0	148	0	148
Superfecta	90,131	0	68,189	0	9,529	0	43,769	0	7,869	0	219,486	0	219,486
NET WAGERED	\$1,185,163	\$0	\$1,073,845	\$0	\$68,356	\$0	\$610,083	\$0	\$47,190	\$0	\$2,984,637	\$0	\$2,984,637



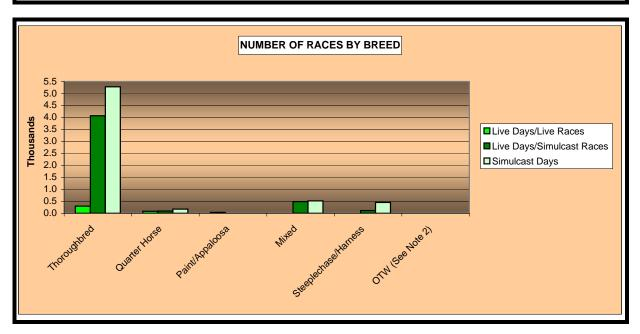
OKLAHOMA HORSE RACING COMMISSION STATISTICAL REPORT OF OPERATIONS WILL ROGERS DOWNS - MIXED BREED RACE MEETING NET WAGERED BY BREED FEBRUARY 24, 2007 THROUGH MAY 28, 2007

	Live Days Live Simulcast Races Races		Simulcast Days	Total Live Races	Total Simulcast Races	Grand Total
			<u>'</u>	·	•	
Thoroughbred	\$931,963	\$1,006,487	\$559,803	\$931,963	\$1,566,289	\$2,498,252
Quarter Horse	188,192	25,851	21,486	188,192	47,337	235,529
Paint/Appaloosa	65,008	0	0	65,008	0	65,008
Mixed	0	102,754	66,428	0	169,181	169,181
Steeplechase/Harness	0	7,109	9,557	0	16,666	16,666
OTW (See Note 2)	0	0	0	0	0	0
			_		_	
NET WAGERED	\$1,185,163	\$1,142,201	\$657,273	\$1,185,163	\$1,799,474	\$2,984,637



OKLAHOMA HORSE RACING COMMISSION STATISTICAL REPORT OF OPERATIONS WILL ROGERS DOWNS - MIXED BREED RACE MEETING NUMBER OF RACES BY BREED FEBRUARY 24, 2007 THROUGH MAY 28, 2007

		e Days		Total	Total	
	Live Races	Simulcast Races	Simulcast Days	Live Races	Simulcast Races	Grand Total
Thoroughbred	296	4,071	5,281	296	9,352	9,648
Quarter Horse	82	92	174	82	266	348
Paint/Appaloosa	37	0	0	37	0	37
Mixed	0	488	516	0	1,004	1,004
Steeplechase/Harness	0	112	451	0	563	563
OTW (See Note 2)	0	0	0	0	0	0
NET WAGERED	415	4,763	6,422	415	11,185	11,600

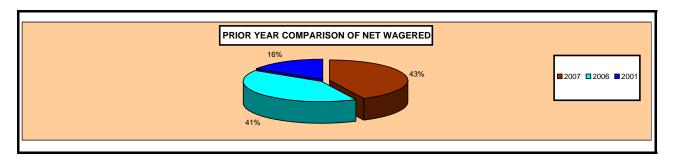


OKLAHOMA HORSE RACING COMMISSION STATISTICAL REPORT OF OPERATIONS WILL ROGERS DOWNS - MIXED BREED RACE MEETING OTHER STATISTICAL INFORMATION FEBRUARY 24, 2007 THROUGH MAY 28, 2007

	Live Days (See Note 5)	Simulcast Days (See Note 5)	Race Meeting Totals/Averages
Net Wagered	\$2,327,363.90	\$657,272.70	\$2,984,636.60
Attendance	0	0	0
Average Daily Attendance	0	0	0
Number of Race Days	41	51	92
Average Daily Handle	56,764.97	12,887.70	32,441.70
Average Daily Wagered Per Capita	n/a	n/a	n/a
LIVE RACES Average Wagered Per Race:			
Thoroughbred Quarter Horse Paint/Appaloosa Mixed Steeplechase/Harness OTW	3,148.52 2,295.03 1,756.96 0.00 0.00	0.00 0.00 0.00 0.00 0.00 0.00	3,148.52 2,295.03 1,756.96 0.00 0.00 0.00
Average Races Per Day Thoroughbred Quarter Horse Paint/Appaloosa Mixed Steeplechase/Harness OTW	7.22 2.00 0.90 0.00 0.00 0.00	0.00 0.00 0.00 0.00 0.00 0.00	7.22 2.00 0.90 0.00 0.00 0.00
SIMULCAST RACES Average Wagered Per Race: Thoroughbred Quarter Horse Paint/Appaloosa Mixed Steeplechase/Harness OTW	247.23 280.99 0.00 210.56 0.00 0.00	106.00 123.48 0.00 128.74 21.19 0.00	167.48 177.96 0.00 168.51 0.00 0.00
Average Races Per Day Thoroughbred Quarter Horse Paint/Appaloosa Mixed Steeplechase/Harness OTW	99.29 2.24 0.00 11.90 2.73 0.00	103.55 3.41 0.00 10.12 8.84 0.00	101.65 2.89 0.00 10.91 6.12 0.00
Federal Income Tax Withheld State Income Tax Withheld	\$0 \$0	\$0 \$0	\$0 \$0

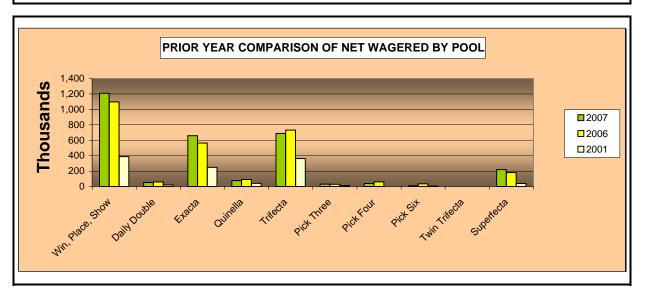
OKLAHOMA HORSE RACING COMMISSION STATISTICAL REPORT OF OPERATIONS WILL ROGERS DOWNS - MIXED BREED RACE MEETING PRIOR YEAR COMPARISON - DISTRIBUTION SUMMARY OF NET WAGERED FEBRUARY 24, 2007 THROUGH MAY 28, 2007

	2007	2006	2001	2006 to 2007 Increase (Decrease)	% Change	2001 to 2006 increase (Decrease)	% Change
NET WAGERED	\$2,984,636.60	\$2,852,030.85	\$1,121,960.00	\$132,605.75	5%	\$1,730,070.85	154%
COMMISSIONS:							
Licensee	313,963.66	268,761.68	94,327.99	45201.98	17%	174,433.69	185%
Purses	258,105.40	221,961.83	79,848.28	36143.57	16%	142,113.55	178%
Host Track	79,213.05	68,467.94	28,677.60	10745.11	16%	39,790.34	139%
State Tax	69,375.66	59,533.28	22,499.91	9842.38	17%	37,033.37	165%
County Tax (See Note 4)	0.00	0.00	206.22	0.00	0%	(206.22)	-100%
City Tax (See Note 4)	0.00	0.00	206.22	0.00	0%	(206.22)	-100%
State Auditor	1,683.93	1,532.16	613.37	151.77	10%	918.79	150%
Breeding Development Fund							
Special Account	5,401.02	4,207.04	3,681.41	1193.98	28%	525.63	14%
OTHERS:							
Breakage	20,721.50	18,843.01	6,797.04	1878.49	10%	12,045.97	177%
Unclaimed Tickets	0.00	0.00	0.00	0.00	0%	0.00	0%
TOTAL COMMISSIONS AND							
OTHERS	\$748,464.22	\$643,306.94	\$236,858.04	\$105,157.28	16.35%	\$406,448.90	172%
TOTAL COMMISSIONS RECEIVED FROM GUEST							
FACILITIES	\$124,014.51	\$47,615.52	\$8,253.13	\$76,398.99	160.45%	\$39,362.39	477%
NET PAID TO THE PUBLIC	\$2,360,186.89	\$2,256,339.43	\$893,355.09	\$103,847.46	4.60%	\$1,362,984.34	153%



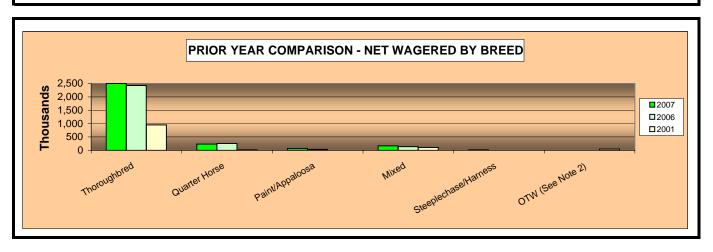
OKLAHOMA HORSE RACING COMMISSION STATISTICAL REPORT OF OPERATIONS WILL ROGERS DOWNS - MIXED BREED RACE MEETING PRIOR YEAR COMPARISON - NET WAGERED BY POOL FEBRUARY 24, 2007 THROUGH MAY 28, 2007

	2007	2006	2001	2006 to 2007 Increase (Decrease)	% Change	2001 to 2006 increase (Decrease)	% Change
Win, Place, Show	\$1,208,240	\$1,098,189	\$387,875	\$110,051	10%	\$710,314	183%
Daily Double	50,893	60,877	19,941	(9,984)	-16%	40,936	205%
Exacta	659,751	564,699	248,129	95,052	17%	316,570	128%
Quinella	76,179	91,534	42,070	(15,355)	-17%	49,464	118%
Trifecta	688,820	731,490	363,763	(42,669)	-6%	367,727	101%
Pick Three	30,714	29,835	13,448	879	3%	16,387	122%
Pick Four	40,219	60,363	833	(20,144)	-33%	59,530	7146%
Pick Five	0	0	0	0	0%	0	0%
Pick Six	10,186	35,097	5,478	(24,911)	-71%	29,619	541%
Other Multiple Pick	0	0	0	0	0%	0	0%
Twin Trifecta	148	463	548	(315)	-68%	(86)	-16%
Superfecta	219,486	179,485	39,875	40,002	22%	\$139,610	350%
NET WAGERED	\$2,984,637	\$2,852,031	\$1,121,960	\$132,606	5%	\$1,730,071	154%



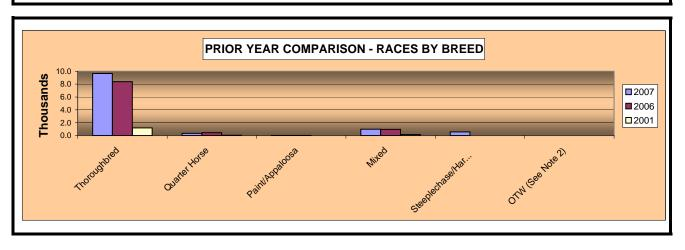
OKLAHOMA HORSE RACING COMMISSION STATISTICAL REPORT OF OPERATIONS WILL ROGERS DOWNS - MIXED BREED RACE MEETING PRIOR YEAR COMPARISON - NET WAGERED BY BREED FEBRUARY 24, 2007 THROUGH MAY 28, 2007

	2007	2006	2001	2006 to 2007 Increase (Decrease)	% Change	2001 to 2006 increase (Decrease)	% Change
Thoroughbred	\$2,498,252	\$2,424,846	\$949,224	\$73,406.15	3%	\$1,475,622.25	155%
Quarter Horse	235,529	254,297	20,076	(18,767.30)	-7%	234,220.70	11679
Paint/Appaloosa	65,008	33,089	0	31,918.50	100%	33,089.00	1009
Mixed	169,181	139,799	106,836	29,382.40	21%	32,962.80	31
Steeplechase/Harness	16,666	0	0	16,666.10	100%	0.00	0
OTW (See Note 2)	0	0	45,824	0.00	0%	(45,824.00)	-100
NET WAGERED	\$2,984,637	\$2,852,031	\$1,121,960	\$132,605.85	5%	\$1,730,070.75	154



OKLAHOMA HORSE RACING COMMISSION STATISTICAL REPORT OF OPERATIONS WILL ROGERS DOWNS - MIXED BREED RACE MEETING PRIOR YEAR COMPARISON - NUMBER OF RACES BY BREED FEBRUARY 24, 2007 THROUGH MAY 28, 2007

	2007	2006	2001	2006 to 2007 Increase (Decrease)	% Change	2001 to 2006 increase (Decrease)	% Change
Thoroughbred	9,648	8,395	1,188	1,253	15%	7207	(
Quarter Horse	348	436	60	(88)	-20%	376	(
Paint/Appaloosa	37	22	0	15	100%	22	
Mixed	1,004	973	175	31	3%	798	
Steeplechase/Harness	563	0	0	563	100%	0	(
OTW (See Note 2)	0	0	0	0	0%	0	(
NET WAGERED	11,600	9,826	1,423	1,774	18%	8403	



OKLAHOMA HORSE RACING COMMISSION STATISTICAL REPORT OF OPERATIONS WILL ROGERS DOWNS - MIXED BREED RACE MEETING PRIOR YEAR COMPARISON - STATISTICAL INFORMATION FEBRUARY 24, 2007 THROUGH MAY 28, 2007

	2007	2006	2001	2006 to 2007 Increase	%	2001 to 2006 increase	%	
	2007	2000	2001	(Decrease)	Change	(Decrease)	Change	
Net Wagered	\$2,984,636.60	\$2,852,030.85	\$1,121,960.00	\$132,605.75	4.65%	\$1,730,070.85	154.20%	
Attendance	0.00	0.00	10,189.00	0.00	0.00%	(10,189.00)	-100.00%	
Average Daily Attendance	0.00	0.00	509.45	0.00	0.00%	(509.45)	-100.00%	
Number of Race Days	94.00	92.00	20.00	2.00	2.17%	72.00	360.00%	
Number of Live Days	39.00	41.00	20.00	-2.00	-4.88%	21.00	105.00%	
Average Daily Handle	\$31,751.45	\$31,000.34	\$56,098.00	\$751.12	2.42%	(\$25,097.66)	-44.74%	
Average Daily Wagered Per Capita	N/A	N/A	\$110	N/A	N/A	N/A	N/A	
LIVE RACES Average Wagered Per Race: Thoroughbred Quarter Horse Paint/Appaloosa Mixed Steeplechase/Harness OTW	3,148.52 2,295.03 1,756.96 0.00 0.00 0.00	2,970.52 2,302.25 1,504.05 0.00 0.00 0.00	6,343.89 0.00 0.00 0.00 0.00 65.18	178.00 (7.22) 252.91 0.00 0.00 0.00	5.99% -0.31% 100.00% 0.00% 0.00%	(3,373.37) 2,302.25 1,504.05 0.00 0.00 (65.18)	-53.18% 100.00% 100.00% 0.00% 0.00% -100.00%	
Average Races Per Day Thoroughbred Quarter Horse Paint/Appaloosa Mixed Steeplechase/Harness OTW	7.22 2.00 0.90 0.00 0.00 0.00	7.93 2.24 0.54 0.02 0.00 0.00	6.50 0.00 0.00 0.00 0.00 0.00	(0.71) (0.24) 0.37 (0.02) 0.00 6.50	-8.92% 100.00% 100.00% -100.00% 0.00%	1.43 2.24 0.54 0.02 0.00 0.00	21.95% 100.00% 100.00% 100.00% 0.00% 0.00%	
SIMULCAST RACES Average Wagered Per Race: Thoroughbred Quarter Horse Paint/Appaloosa Mixed Steeplechase/Harness OTW	167.48 177.96 0.00 168.51 0.00	180.85 123.52 0.00 143.11 0.00 0.00	478.06 334.60 0.00 610.49 0.00 30.62	(13.36) 54.44 0.00 25.40 0.00 0.00	-7.39% 44.08% 0.00% 17.75% 0.00% 0.00%	(297.21) (211.08) 0.00 (467.38) 0.00 (30.62)	-62.17% -63.09% 0.00% -76.56% 0.00% -100.00%	
Average Races Per Day Thoroughbred Quarter Horse Paint/Appaloosa Mixed Steeplechase/Harness OTW Federal Income Tax Withheld	101.65 2.89 0.00 10.91 6.12 0.00 \$0.00	87.72 3.74 0.00 10.57 0.00 0.00	112.30 6.00 0.00 17.50 0.00 135.80 \$3,605.00	13.93 (0.85) 0.00 0.35 6.12 0.00	15.89% -22.67% 0.00% 3.29% 0.00% 0.00%	(24.58) (2.26) 0.00 (6.93) 0.00 (135.80) (\$3,605.00)	-21.89% -37.68% 0.00% -39.63% 0.00% -100.00%	
State Income Tax Withheld	\$0.00	\$0.00	\$514.00	\$0.00	0.00%	(\$514.00)	-100.00%	

ENDNOTES

NOTE 1

Handle for guest facilities are not considered a part of the total net wagered. Intrastate guest commissions are also reported as a Host payment from another in-state racing facility.

NOTE 2

Wagers and number of races placed at OTW sites are not available by breed at this time.

NOTE 3

2007 unclaimed tickets will be reported in the year-end report for all tracks.

NOTE 4

City and County tax amounts represent both live and simulcast races.

NOTE 5

Race day number totals, net wagered and attendance is a compilation of on-track and OTW amounts. Therefore, care must be taken when interpreting and analyzing averages.

APPALOOSA HORSE RACING The form of horse racing in which each participating horse is an Appaloosa registered with the Appaloosa Horse Club or any successor organization and mounted by a Jockey.

ARABIAN HORSE RACING The form of horse racing in which each participating horse is an Arabian registered with the Arabian Horse Club Registry of America and approved by the Arabian Horse Racing Association of America or any successor organization, mounted by a Jockey, and engaged in races on the flat over a distance of not less then one-quarter (1/4) mile or more than four (4) miles.

ATTENDANCE Attendance at licensed Oklahoma wagering sites as reported by individual associations or fairs.

BREEDING DEVELOPMENT FUND SPECIAL ACCOUNT (B.D.F.S.A.) All monies received by the Commission for deposit in the fund as revenue received from commissions on exotic wagering as determined by Oklahoma Statutes.

BREAKAGE The odd cents by which the amount payable on each dollar wagered exceeds a multiple of ten cents.

COMMISSIONS Takeout or monies withheld from pari-mutuel wagering as prescribed by Oklahoma Statutes.

EXOTIC POOLS Means the total wagers under the pari-mutuel system on the finishing position of two or more horses on one race or on the finishing position on one or more horses for two or more races.

GUEST FACILITY An association authorized by the Commission to offer, sell, cash, redeem, or exchange pari-mutuel tickets on races being run at a host association.

HOST TRACK An association conducting a licensed pari-mutuel meeting from which authorized contests or entire performances are simulcast.

INTERSTATE Refers to between states, i.e. Wagering conducted by a betting system outside the State of Oklahoma on the results of one or more races running at an Oklahoma host association.

INTRASTATE Refers to within the State, i.e. the exchange of live racing programs between any Oklahoma racing associations for the purpose of wagering.

LICENSEE A pari-mutuel organization granted a license by the Oklahoma Horse Racing Commission to conduct pari-mutuel racing.

LOCAL TAX (CITY/COUNTY) Additional takeout designated for distribution to local municipalities. Local municipalities receive a distribution of total monies wagered at an off-track wagering facility as designated by law.

NET PAID TO PUBLIC Winnings from pari-mutuel wagers returned to the public.

NET WAGERED The Net Wagered column includes all common pool wagering accepted by Oklahoma organizational licenses on live and simulcast races.

OFF-TRACK WAGERING (OTW) Any organization licensee shall file with the Oklahoma Horse Racing Commission its plan to conduct pari-mutuel wagering at a facility or facilities located outside the organization licensee's racing enclosure.

OKLAHOMA BRED PROGRAM An accredited Oklahoma-Bred horse shall mean an Arabian, Appaloosa, Quarter, Paint, Pinto, Thoroughbred, and any other breed not otherwise specified in the Act, and which meets certain requirements.

ON-TRACK Refers to activity at the host track facility.

PAINT HORSE RACING The form of horse racing in which each participating horse is a Paint horse registered with the American Paint Horse Association or any successor organization and mounted by a Jockey.

PARI-MUTUEL A form of wagering on the outcome of horse races whereby wagers are placed into wagering pools; win, place, show, or other pools designating the finishing position of two or more horses in a race or races. When the outcome of the race or races has been declared official, wagers comprising each pool are distributed as winnings less the amounts retained as takeout: licensee, purses, host, etc.

PARI-MUTUEL SYSTEM OF WAGERING A form of wagering on the outcome of horse races in which those who wager purchase tickets of various denominations on a horse or horses.

PARI-MUTUEL TAX Tax portion of monies wagered retained by the State of Oklahoma from parimutuel wagering.

PER CAPITA Per capita, total wagers divided by total attendance.

PINTO HORSE RACING The form of horse racing in which each participating horse is a Pinto horse registered with the Pinto Horse Association of American, Inc., or any successor organization and mounted by a Jockey.

PURSES Portion of the takeout retained by horsemen from pari-mutuel wagering as determined by Oklahoma Statutes.

QUARTER HORSE RACING The form of horse racing in which each participating horse is a Quarter Horse registered with the American Quarter Horse Association or any successor organization, mounted by a Jockey, and engaged in a race on the flat.

RACE DAY A day during which horse races are conducted.

RACE MEETING The entire period of time not to exceed twenty (20) calendar days separating any race days for which an organization license has been granted to a person by the Commission to hold horse racing where a pari-mutuel system of wagering is conducted.

SIMULCAST Means audio-visual transmission of a race meeting to off-track betting systems for the purpose of accepting wagers on the results of horse racing events. May include the transmission of pari-mutuel wagering odds, amounts wagered and the payoffs of such events, and other horse racing programming relating to the racehorses or participants.

SIMULCAST DAYS Days when the organization licensee is not conducting live racing, the licensee may accept wagers on the results of not more than six out-of-state full racing programs.

STATE AUDITOR FEE The State Auditor and Inspector receives one-tenth of one percent (1/10th of 1%) of total monies wagered at the racing enclosure on out-of-state simulcast races as well as OTW facilities on all races.

THOROUGHBRED HORSE RACING The form of horse racing in which each participating horse is a Thoroughbred horse registered with The Jockey Club or any successor organization, mounted by a Jockey, and engaged in races on the flat.

UNCLAIMED TICKETS Tickets must be cashed within sixty (60) days after their purchase. Any unclaimed proceeds will be deposited into the Oklahoma Breeding Development Fund Special Account on a calendar quarterly basis.

WIN, PLACE, SHOW (WPS) The total wagers under the pari-mutuel system on any horse in a particular race to finish first, second, or third.



Office of the State Auditor and Inspector 2300 N. Lincoln Boulevard, Room 100 Oklahoma City, OK 73105-4896

www.sai.state.ok.us